# **Appendix G**

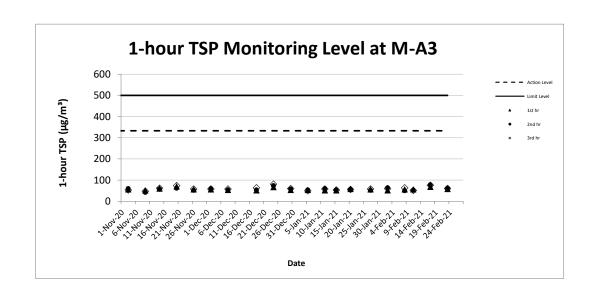
Construction Dust Monitoring
Results and Meteorological
Observations



## 1-hour TSP Monitoring Result for Contract No. HY/2018/08 Central Kowloon Route – Central Tunnel

M-A3 - SKH Tsoi Kung Po Secondary School

| in As Skir radi Kang ro occondary concor |            |        |        |        |         |        |       |         |  |  |
|--|------------|--------|--------|--------|---------|--------|-------|---------|--|--|
| 1-hour TSP (μg/m³)                       |            |        |        |        |         |        |       |         |  |  |
| _  |            |        |        |        | _       | Action | Limit |         |  |  |
| Date                                     | Start Time | 1st hr | 2nd hr | 3rd hr | Average | Level  | Level | Weather |  |  |
| 2-Feb-21                                 | 09:28      | 52     | 64     | 60     | 59      |        | 500   | Fine    |  |  |
| 8-Feb-21                                 | 09:32      | 56     | 50     | 64     | 57      |        |       | Fine    |  |  |
| 11-Feb-21                                | 09:15      | 56     | 52     | 52     | 53      | 333    |       | Fine    |  |  |
| 17-Feb-21                                | 13:28      | 68     | 78     | 76     | 74      |        |       | Fine    |  |  |
| 23-Feb-21                                | 13:15      | 58     | 62     | 61     | 60      |        |       | Fine    |  |  |
|  | Average    | 61     |        |        |         |        |       |         |  |  |
|  | Max        | 78     |        |        |         |        |       |         |  |  |
|  | Min        |        | 50     |        |         |        |       |         |  |  |



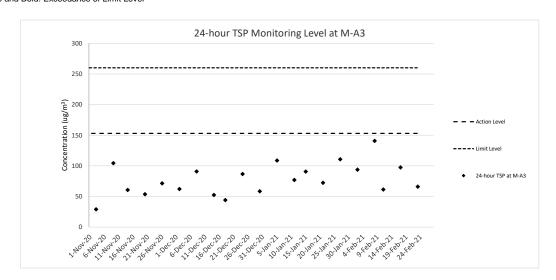
## 24-hour TSP Monitoring Result for Contract No. HY/2018/08 Central Kowloon Route – Central Tunnel

M-A3 - SKH Tsoi Kung Po Secondary School

| INI-WO - OVU | 1 SOI Kuli | y ro seconda       | ary School       |                   |        |             |            |                                     |       |                       |                   |                      |                      |             |
|--------------|------------|--------------------|------------------|-------------------|--------|-------------|------------|-------------------------------------|-------|-----------------------|-------------------|----------------------|----------------------|-------------|
| Start Date   |            | Air<br>Temperature | rature Pressure, | Filter Weight (g) |        | Particulate | Sampling   | Flow Rate<br>(m <sup>3</sup> /min.) |       | Average flow          | Total<br>volume   | Conc.                | Action<br>Level      | Limit Level |
|              | Condition  |                    |                  | Initial           | Final  | weight (g)  | Time (hrs) | Initial                             | Final | (m <sup>3</sup> /min) | (m <sup>3</sup> ) | (ug/m <sup>3</sup> ) | (ug/m <sup>3</sup> ) | (ug/m³)     |
| 2-Feb-21     | Fine       | 293.9              | 764.8            | 2.7034            | 2.8986 | 0.1952      | 24         | 1.45                                | 1.44  | 1.45                  | 2083.7            | 94                   |                      |             |
| 8-Feb-21     | Fine       | 292.9              | 764.2            | 2.6703            | 2.9637 | 0.2934      | 24         | 1.45                                | 1.44  | 1.45                  | 2084.7            | 141                  |                      |             |
| 11-Feb-21    | Fine       | 290.4              | 761.1            | 2.6919            | 2.8181 | 0.1262      | 24         | 1.46                                | 1.40  | 1.43                  | 2055.1            | 61                   | 153                  | 260         |
| 17-Feb-21    | Fine       | 293.4              | 764.8            | 2.7070            | 2.9069 | 0.1999      | 24         | 1.41                                | 1.44  | 1.43                  | 2052.6            | 97                   |                      |             |
| 23-Feb-21    | Fine       | 294.7              | 761.3            | 2.6765            | 2.8067 | 0.1302      | 24         | 1.34                                | 1.40  | 1.37                  | 1970.6            | 66                   |                      |             |
|              |            |                    |                  |                   |        |             |            |                                     |       |                       | Min               | 61                   |                      |             |

Min 61 Max 141 Average 92

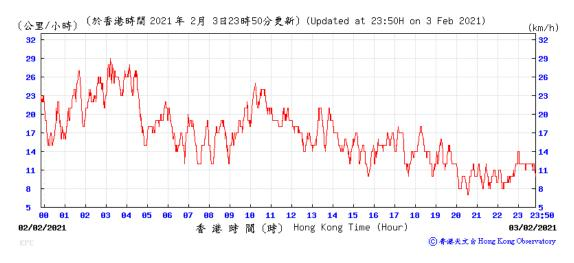
Note: Underline: Exceedance of Action Level Underline and Bold: Exceedance of Limit Level



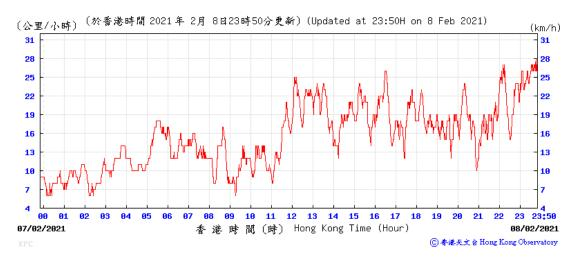
### Wind Speed recorded at King's Park Meteorological Station on 2 February 2021



## Wind Speed recorded at King's Park Meteorological Station on 3 February 2021



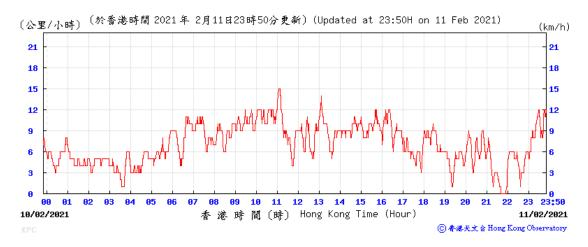
## Wind Speed recorded at King's Park Meteorological Station on 8 February 2021



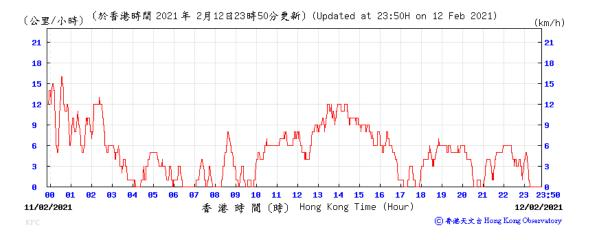
### Wind Speed recorded at King's Park Meteorological Station on 9 February 2021



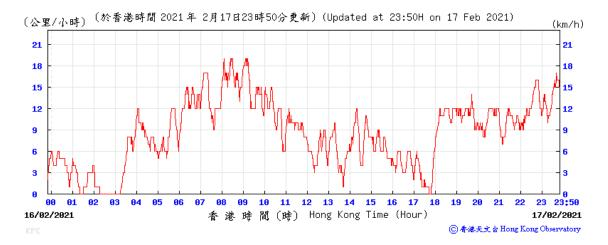
## Wind Speed recorded at King's Park Meteorological Station on 11 February 2021



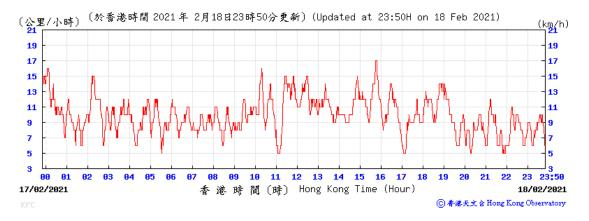
### Wind Speed recorded at King's Park Meteorological Station on 12 February 2021



### Wind Speed recorded at King's Park Meteorological Station on 17 February 2021



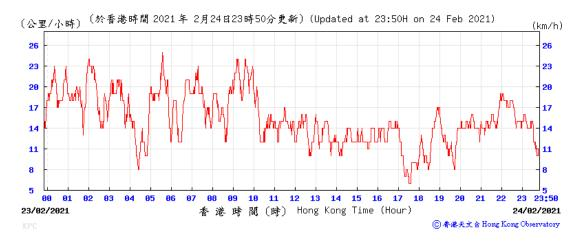
## Wind Speed recorded at King's Park Meteorological Station on 18 February 2021



#### Wind Speed recorded at King's Park Meteorological Station on 23 February 2021



## Wind Speed recorded at King's Park Meteorological Station on 24 February 2021



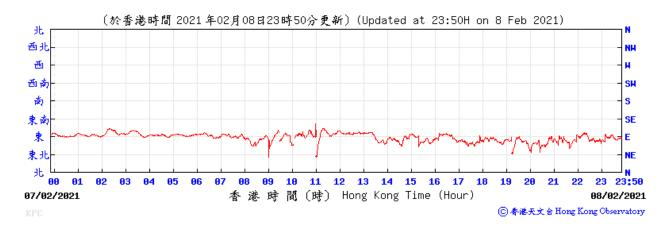
## Wind Direction recorded at King's Park Meteorological Station on 2 February 2021



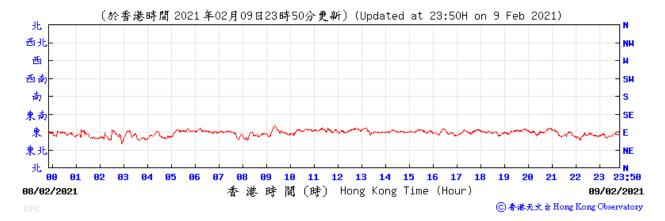
## Wind Direction recorded at King's Park Meteorological Station on 3 February 2021



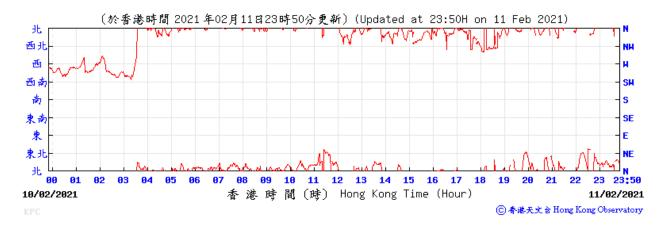
### Wind Direction recorded at King's Park Meteorological Station on 8 February 2021



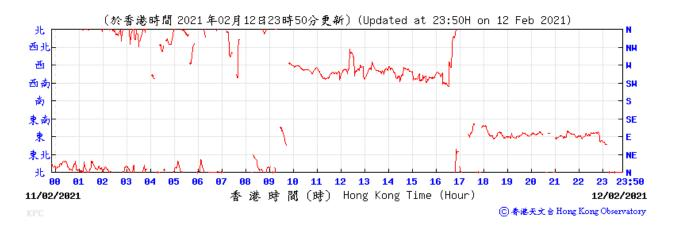
## Wind Direction recorded at King's Park Meteorological Station on 9 February 2021



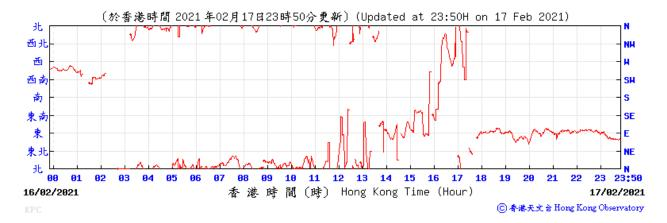
## Wind Direction recorded at King's Park Meteorological Station on 11 February 2021



### Wind Direction recorded at King's Park Meteorological Station on 12 February 2021



## Wind Direction recorded at King's Park Meteorological Station on 17 February 2021



## Wind Direction recorded at King's Park Meteorological Station on 18 February 2021



#### Wind Direction recorded at King's Park Meteorological Station on 23 February 2021



## Wind Direction recorded at King's Park Meteorological Station on 24 February 2021

